

International Student Support

Tier 4 student visa application Completing the UKVI Tier 4 Student Online Application

	Introduction	2
1.	Starting your application	2
2.	Application	5
	Personal information	5
	Nationality Details	6
	Current Immigration status	8
	Course details	8
	Your Biometric Residence Permit	8 9 9
	Police Registration	9
	Your National Insurance Number	9
	English Language Assessment	9
	Problems with immigration to the UK/other countries	9
	Public Funds	10
	Criminal convictions	10
	Sponsor licence number and address	11
	Academic Technology Approval Scheme (ATAS)	12
	Current or past official financial sponsor	12
	Money (maintenance funds)	13
	Course Information	13
	Printing a draft or saving a PDF of your application	16
3.	Documents to submit to our service for checking	17

This leaflet is produced by:
International Student Support Service
Nottingham Trent University
Burton Street
Nottingham NG1 4BU
Tel: 0115 848 2631
Email: int.support@ntu,ac,uk

www.ntu.ac.uk/studentsupport



Introduction

This guidance is for students who are completing the online Tier 4 application form in order to extend their Tier 4 student visa from within the UK, or those who wish to apply for the Doctorate Extension scheme (DES). You can find further online guidance on the Tier 4 requirements you must meet and the documents you must prepare on our webpages: www.ntu.ac.uk/internationalsupport. Prior to making your application, you are advised to read through this guidance carefully, paying particular attention to the section on the Checking service provided by NTU.

Please be aware that not all students are eligible to make their tier 4 application from the UK – please contact us by e-mail if you have any further questions on your eligibility to apply: int.support@ntu.ac.uk

In order to complete the application process, you need to take the following steps:

- 1. Create an account with UKVI
- 2. Complete the online form
- 3. Take note of the documents you need to upload
- 4. Pay the Immigration Health Surcharge
- 5. Pay the visa application fee
- 6. Book an appointment online at a UKVCAS (UK Visa and Citizenship Application Services) centre
- 7. Upload your documents for scanning to the UKVI
- 8. Attend your appointment.

1. Starting your application

Go to: https://visas-immigration.service.gov.uk/product/tier-4-student. Scroll to the bottom of the page and choose "Apply now"

You will only be considered for Tier 4 (General) leave to remain. You will not be considered for any other type of leave to remain. You must <u>use a different form</u> if you want to stay for another reason.

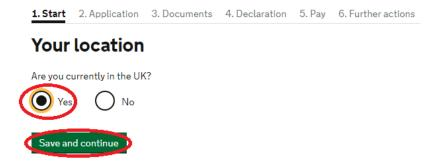
How we use your data

The Home Office will use the personal information you provide to consider your application. We may also share your information with other public and private sector organisations in the UK and overseas. For more detail please see the Privacy Notice for the Borders, Immigration and Citizenship system. This also sets out your rights under the Data Protection Act 2018 and explains how you can access your personal information and complain if you have concerns about how we are using it.



a. Your location

At each stage, select your answer and then "Save and continue":



b. Other Home Office Applications

1. Start 2. Application 3. Documents 4. Declaration 5. Pay 6. Further actions

◆ Back

Other Home Office applications

Do you currently have an application with the Home Office for leave to remain for which you have not yet received a decision?

If you have submitted any other applications to the Home Office which have not yet been decided then submitting this application varies those previous applications. This means that only this application, which you are now completing, will now be considered.



Show and edit answers

If you have already sent another UK visa application to the Home Office for which you are still awaiting a decision, please contact int.support@ntu.ac.uk

c. Register an email

Register an email

Enter an email address and password so you can save your answers. You will then be emailed a unique link to let you log back in to your application at a later point, if needed

Throughout your application, you can select the option to 'Return to this application later' in order to re-send the link to your latest saved application.

Emails sent to this address may contain personal sensitive information. We will send a verification email to this email address. This email address must be verified by clicking the link in the verification email before the application can be submitted

Email address	I
Create a password	l
Your password must be 8 characters or symbol.	longer and include a letter and a number of
Repeat your password	
	•

Choose an email address you check regularly. (Once you have set up your password, you will be emailed a unique web link which you need to use each time you log back in to your application. At any stage of your online application, you can select the option, "Return to this application later" and then select the option, "Email this link". You will automatically be re-sent the email link to your latest saved application).

Follow the instructions for creating a password. If you think you will have difficulty remembering your password, write it down and keep it somewhere safe.

You will then be asked if you have another email you may be contacted on.

d. Verify your email

Save and continue

A verification email has been sent

We have sent a verification email to:

This email address must be verified by clicking the link in the email before the application can be submitted.

Change email address

Resend verification email



To continue with your application you must verify your email address – you will receive a link from:

noreply@visas-immigration.service.gov.uk

e. Who does this email belong to?

1. Start 2. Application 3. Documents 4. Declaration 5. Pay 6. Further actions

■ Back

Registration email address

Who does this email belong to?



Confirm who this email belongs to – if you are doing your own application use your email and select "the applicant"

f. Immigration Adviser

Save and continue

1. Start 2. Application 3. Documents 4. Declaration 5. Pay 6. Further actions

Immigration adviser

Do you have an immigration adviser based in the UK?

Immigration advisers can advise you on matters relating to immigration and citizenship. For more information, click $\underline{\text{here}}$.

Yes No

Save and continue

"Do you have an immigration adviser based in the UK?" Only Choose "yes" if you have a legal representative such as a solicitor making this application on your behalf in the UK.

N.B. If you are using the University's Checking service, select "No".

g. Check your answers

1. Start 2. Application 3. Documents 4. Declaration 5. Pay 6. Further actions

Check your answers

Check the information below before you continue to the next section.

Personal information

Are you currently in the UK?

Do you currently have an application with the Home Office for leave to remain for which you have not yet received a decision?

Email address

The applicant

Change

Change

Change

Choose "Continue" if all of the information is correct so far.

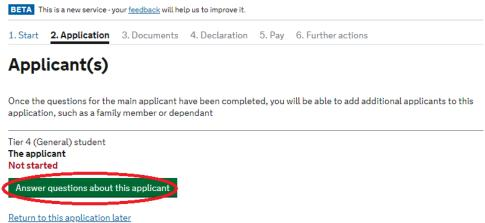
rory.shanahan@ntu.ac.uk

Immigration adviser

Do you have an immigration adviser based in No Change

Continue

2. Application



If you need to change any of your answers while you are completing the form, click on the **"Show and Edit Answers** field to edit your previous answers and then click on the **"Change"** field next to each answer.

Personal Information

- a. Your name: enter your name as it is written on your passport. If you have only one name rather than a first name and a surname, choose "I do not have both a given name and a family name" and you will find a single box to enter your name.
- **b. Any other names**: If you have changed your name after marriage, or have been known by another name, you must also provide these.
- c. Contact email: enter your contact email, where you will receive updates from UKVI.
- **d. Telephone number:** enter your contact telephone number. You can specify whether it is a UK number or international number.
- **e. Postal address**: If you want your BRP delivered to your home address, enter that here. If you would like your BRP to be delivered to NTU, and for you to then collect that from us, please enter your Postal address exactly as follows:

International Student Support Services Nottingham Trent University 50 Shakespeare Street Nottingham NG1 4FQ

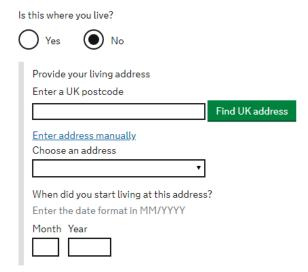
Provide your postal address

We may use this address to send sensitive personal information and important documents such as your <u>biometric residence permit</u>. If we can't contact you by email, we will use this postal address. We may use this address for correspondence about your application and may use you to contact you about your immigration status after your application has been decided.

You must notify us immediately if your postal address changes. <u>Find out how to update your details here</u>

Enter a UK postcode
Search for address
Address (line 1 of 3)
International Student Support Service
N T
Nottingham Trent University
50 Shakespeare Street
Town/City
Nottingham

As you do not live at this address, you must then enter the address that you live at, as in the image below:



f. Gender and relationship status: enter your gender as shown on your passport, and your legal relationship status.

Nationality Details

h. Nationality, country, and date of birth: enter these details in accordance with your passport or travel document. If you have previous or additional nationalities there will be an opportunity to add these later in the application process.

i. Your passport

Do you have a valid passport? Use your passport to complete this section. If you cannot supply your current and valid passport as part of your application, select No. Yes No Passport number Issuing authority On your passport this could also be referred to as 'country of issue' or 'place of issue'. Issue date For example, 31 01 2010 Day Month Year Expiry date For example, 31 01 2020 Day Month Year

Use the photo page of your passport to complete this section.

Make sure you check the details carefully.

Tick the box: "I can provide this passport if required"

c. Your identity card

Do you have a valid national identity card?

This includes identity cards, issued from non-UK governments. This does not include driving licences. If you have an internal passport, provide the details here.

	_
	\sim
(•
~	-

Yes



National identity card number

Provide the number as shown on your identity card

Issuing authority

On your identity card, this could also be referred to as 'country of issue' or 'place of issue'.

Issue date (if applicable)

Enter date in the format DD MM YYYY

Day Month Year

Expiry date (if applicable)

Enter date in the format DD MM YYYY

Day Month Year

Q: Do you have a valid National Identity
Card? Students of certain countries may
have a National Identity card which is issued
by the official authority of their country and
which they are required by law to carry
around in their home country as proof of
their identity. N.B. A driving licence is not
considered to be a National Identity Card. If
you have a valid National Identity Card,
answer Yes to this question and provide the
card number, issuing authority and expiry
date.

d. Your other nationalities:

Details of other nationality

Country of other nationality

If you have additional nationalities, you will be able to add these later.

Date held from

Enter date in the format DD MM YYYY

If you are unsure of the exact date, provide the month and year

Day Month Year

Date held to

Enter date in the format DD MM YYYY

If you are unsure of the exact date, provide the month and year

Day Month Year

Day Month Year

Confirm if you still hold this nationality

I still hold this nationality

Do you currently hold, or have you ever held, any other nationality or citizenship?

If you have, or have had any other nationalities, tick "yes". You will be asked to provide the country of your other nationality, the dates when you held this nationality and will need to confirm if you still hold this nationality.

Current Immigration Status

Your current UK immigration status

Do you currently have a visa or leave to remain?

Yes No

What type of visa or leave to remain do you have?

Tier 4 (General) leave to remain

I have a different visa or leave to remain

Save and continue

Cancel

Students who do not have a current Tier 4 student visa should seek advice from the International Student Support Service before submitting their application.

a. What is the start date of your current visa or leave to remain?

You will find the start and end date of your current visa either on your BRP (ID card) or on your visa vignette (sticker in your passport).

b. Has your visa or leave to remain ever been revoked, cancelled or curtailed?

If your visa has been cancelled, please contact the International Student Support Service for further advice.

Course details

Was your most recent leave as a Tier 4 student, as a Student or as a Postgraduate Doctor or Dentist?

Yes No

Save and continue Cancel

Q: Was your most recent leave as a Tier 4 student, as a Student or as a Postgraduate Doctor or Dentist?

Answer "Yes" to this question if you have a Tier 4 visa. If you do not have a Tier 4 visa, please seek advice from the International Student Support Service before proceeding with your application.

Police registration

a. During your current or last grant of leave in the UK, were you required to register with the police? (only nationals of certain countries will be asked this question).

Nationals of certain countries who are in the UK for six months or more are required to register with the police. Further information is available on our website:

www.ntu.ac.uk/student services/international students/other immigration matters/police registration/inde x.html

Your biometric residence permit

a. Do you have a biometric residence permit?

Answer "Yes" if your current visa details are printed on a card like the one below.



The BRP number is found in the top righthand corner.

If you have returned your BRP for your most recent leave, or did not have one on your most recent leave, select "No".

b. Your Biometric Residence Permit details

You will be asked to "enter your permit number". Enter the number which is located in the top right-hand corner of your BRP (as shown in the image above).

Your National Insurance Number

a. Do you have a National Insurance number?

National insurance numbers are issued to people working in the UK to ensure that any tax or national insurance payments are recorded against your name. If you have been issued with an NI number, provide the number in the box, even if you are not currently working. If you do not have a National Insurance number, tick the box "I do not have a National Insurance number, or I have a temporary one".

Study as a Tier 4 (Child) student

Have you studied in the UK as a Tier 4 (Child) student?

Tier 4 (child) student visas are generally issued to students aged under 18. Only answer yes to this question if one of your previous UK visas was a Tier 4 (Child) visa.

English language Assessment

If you are studying at a higher education institution, have they assessed that you meet the English language requirement, or that you are a 'gifted student?'

Check the "documents used to obtain offer" section of your CAS statement. Choose "yes" if it indicates that your English language ability has been assessed. (This should be the case for most students).

Problems with immigration to the UK

Have you ever been: refused a visa for the UK? Deported from the UK? Removed from the UK? Required to leave the UK? Refused entry at the UK border?

If you have ever found yourself in any of these situations in the past, you will need to answer Yes to this and provide further details of the immigration problem you experienced. If this is the case, please contact the International Student Support Service for further advice. **N.B. It is important** that you declare any of these problems on your application even if they happened a long time ago and you have been issued with a UK visa since.

Problems with immigration to countries other than the UK

Have you ever been: refused a visa; deported from; removed from; required to leave; or refused entry at the border of a country other than the UK?

As above, it is important that you declare any of these problems on your application even if they happened a long time ago and you have been issued with a visa for those countries since.

Public Funds

Have you ever received public funds?

Public funds are certain welfare benefits, e.g. child benefit and access to social housing. International students with Tier 4 student visas are prohibited from accessing these funds. If you claim 'public funds' when you should not, the UK immigration authorities can refuse your immigration application or remove you from the UK. You might be barred from returning to the UK for a certain period. If this applies to you and you are unsure as to how to proceed with your visa application, contact the International Student Support Service for advice.

Criminal convictions and other penalties

You must give details of all criminal convictions. This includes road traffic offences and drink driving offences, as well as police cautions. If you have never received any criminal convictions or penalties, please select the option, "No I have never had any of these".

A civil court judgement is where a court has ordered you to pay money to another person or party usually because of damages or monetary loss incurred by that person or party (this could affect students who are evicted from their property as a result of not paying their rent).

A civil penalty issued under UK immigration law includes fines issued to people who miss the deadline to apply for a BRP replacement.

War Crimes

Read through these sections carefully and if there is anything you are unsure of, take advice from the International Student Support Service.

Terrorist Activities and Terrorist views

You must declare whether you have been involved in terrorist activities; been a member of or supported a terrorist organisation; or expressed terrorist views

Sponsor licence number and address

Your sponsor means your **Tier 4 Sponsor**: Nottingham Trent University. Regardless of which campus you are studying at, all students should answer as follows:

Sponsor licence number and address

This information is on your Confirmation of Acceptance for Studies (CAS) statement, or contact your sponsor to get their licence number.

What is your sponso	licence number?
Sponsor's address	
Nottingham Trent U	niversity
50 Shakespeare St	eet
T (0)	
Town/City	
Nottingham	
Postcode	
NG1 4FQ	
Place of study	
Answer "Higher educ	•
Will you be studying a Answer "Higher educ Primary site of stud	nation institution" The City Site should answer as follows:
Will you be studying a Answer "Higher educ Primary site of stud	ation institution"
Will you be studying a Answer "Higher educ Primary site of stud	the City Site should answer as follows: Is this the site where the majority of your study will take place? Nottingham Trent University 50, Shakespeare Street Nottingham

Students studying at Clifton should answer as follows:

Is this the site where the majority of your study will take place?

Nottingham Trent University
50, Shakespeare Street
Nottingham
NG1 4FQ

Yes

No

Address of your primary site of study
Nottingham Trent University

Clifton Campus

Clifton Lane

Town or City

Nottingham

Postcode

NG11 8NS

X

UCAS Details

Did you apply for your course through UCAS?

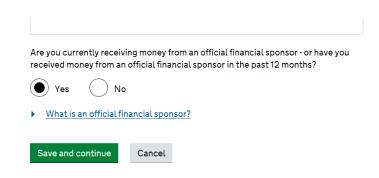
UCAS is the Universities & Colleges Admissions Service. If you applied for your course at NTU through UCAS, tick "Yes". If you applied directly through the University, tick "No".

Academic Technology Approval Scheme (ATAS)

Students studying certain postgraduate research courses may be required to apply for ATAS clearance before they make their visa application in the UK. Your CAS notification will indicate if you need to apply for an ATAS certificate. ATAS applications can be made online at www.gov.uk/academic-technology-approval-scheme. Check the International Student Support Service guidance note on ATAS for more information on our webpages:

http://www4.ntu.ac.uk/student_services/international_students/applying_for_tier_4_visa/index.html

Current or past official financial sponsor



For the purposes of Tier 4 student visas, an official financial sponsor may only be one of the following: the UK Government, your home government, the British Council, any international organisation, international company, university or UK independent school. Sponsored students are required to provide an official sponsorship letter in support of their Tier 4 application. If you are not receiving money form an official financial sponsor, tick NO.

Will you be receiving money from an official financial sponsor for your continuing studies?
Yes No
What is an official financial sponsor?
If you are being wholly sponsored by an official financial sponsor how will you prove this?
My Tier 4 sponsor has confirmed this information on my CAS
Letter of official financial sponsorship
I am not being wholly sponsored

Q: Will you be receiving money from an official financial sponsor for your continuing studies? If your financial sponsor will continue to sponsor you for your studies in the UK, answer "Yes" and choose the option to specify how you will prove this sponsorship.

Money (maintenance funds)

Save and continue

Students who do not have an official financial sponsor or only receive partial sponsorship for their studies will need to show that either they, or their parents, have saved sufficient funds to meet the maintenance requirement – £9,135 plus outstanding course fees if their course is <u>9 months</u> or longer, or if their course is <u>less</u> than <u>9 months</u>, a total which equals £1015 for each month of their course plus outstanding course fees. The money must be saved for at least 28 days prior to submitting your visa application. Further information is available from the International Student Support Service:

http://www4.ntu.ac.uk/student services/international students/applying for a tier 4uk/index.html

If you are relying on money held in your parent or legal guardian's account, you will be asked whether you have permission to use this money and you will be required to provide a letter from them confirming this. You will also be asked which document you will used to prove they are your parents or legal guardians: a birth certificate, adoption certificate or court document (note: a legal guardian is someone who has formally been appointed by a court, usually when a child has no other parent).

Course information

- a. Name of Sponsor Institution: Nottingham Trent University
- b. Course name: copy this exactly as it is written on your CAS
- **c. Qualification you will get:** please refer to your CAS and / or the table below:

Your Course at NTU	RQF Level
Pre-Sessional English for Academic Purposes (PEAP)	CEFR B2
Diploma of higher education	RQF5/SCQF8
Foundation degree	RQF5/SCQF8
Bachelor Degree (eg BSc(Hons), BA(Hons) Graduate Diploma in Law (GDL)	RQF6/SCQF9/10

Bar Professional Training Course (BPTC) Legal Practice Course (LPC)	RQF7/SCQF11
Master Degree (eg MSc, MBA, MA, MRes, LLM)	RQF7/SCQF11
Postgraduate Certificate (eg PGCE)	RQF7/SCQF11
Postgraduate Diploma	RQF7/SCQF11
Doctoral degrees (eg PhD and including DES applicants).	RQF8/SCQF12

- **d. Course start and end date**: copy these from your CAS. Students who are already part way through their course will need to refer to the "actual course start date" indicated in the "documents used to obtain offer" section of their CAS.
- **e.** Are you going to be a student union sabbatical officer? Most applicants will tick "no". A sabbatical officer is a full-time officer elected by the members of a students' union.

Doctorate Extension Scheme

Students applying for Tier 4 (DES) should refer to the separate guidance on making a DES application on our webpages:

http://www4.ntu.ac.uk/student_services/international_students/working_in_uk/working_after_your_studies/index.html

Accommodation payments

For the purposes of your Tier 4 application, "accommodation payments" refers to accommodation fees paid only if you are living in NTU-owned accommodation. These details should be indicated on your CAS. N.B. If this applies to you, please note that the maximum amount that can be deducted from your living costs is £1,265 even if you have paid more than this amount. You should not include details of payments made to private accommodation providers.

Course Fees

- **a.** What are your course fees for your first year? This question can lead to confusion. If you are a **new student**, enter the total course fees for your **first** year of study exactly as they are indicated on your CAS. If you are a **continuing student**, enter the total course fees for your **current** academic year of study.
- **b.** Have you or your parents or legal guardians already paid any of your course fees? If you or your parents have already paid your course fees, check this is correct on your CAS.

Your Confirmation of Acceptance for Studies (CAS)

All students need a CAS in order to apply for a visa. You can only use a CAS number once. CAS are issued by email. Check it very carefully to ensure there are no errors or omissions. CAS are issued by different departments depending on students' circumstances:

Situation	Department	Contact details
Students who have not yet started their	University Admissions Team	applications@ntu.ac.uk
course (including students progressing		

from NTIC and PEAP courses).		
Students applying to study PhD courses.	Doctoral School	doctoralschool@ntu.ac.uk
Continuing students needing to extend	International Student	Int.support@ntu.ac.uk
their visa in order to complete their	Support Service	
current course of study at NTU.		Online CAS request form:
		http://www4.ntu.ac.uk/apps/stude
		nt services/cas form/confirmation
		of acceptance of studies.aspx
PhD candidates wishing to apply for DES	International Student	int.support@ntu.ac.uk
	Support Service	
		For further information please
		email our service.

Completing the Documents stage of your application

After your application has been checked by the adviser and the adviser has confirmed you are ready to pay, access your Tier 4 application via your latest email link and click on "Continue" to be taken to the Document Checklist and select the documents you are providing in support of your application.

Additional applicant	
To add another applicant, select their application for the main applicant and	elationship to you. If you do not wish to add another applicant, complete the select 'Continue'.
I would like to add a:	
Add this applicant	
Continue	

Documents showing the required maintenance funds: This is the area where most students have difficulties. You should ensure that you fully understand the maintenance requirements and you should also check that your financial evidence fully meets all of the requirements set out by UKVI.

The amount you will be expected to show to meet the maintenance requirement is:

Outstanding tuition fees (your CAS will confirm this amount) + a sum which equals £1,015 for every month of the course, up to a maximum of £9,135 (9 months).

Example: Student is applying for a visa to complete the final year of their course (10 months). The course fees are £12,300 for the final year and the student has paid £4,000. The amount the student has to save to meet the maintenance requirement will be:

Outstanding course fees: £8,300 (£12,300 - £4,000)

Living costs: £9,135 **TOTAL:** £17,435

The money must be saved for at least 28 days before you make your visa application. Students with dependants (spouse/children) will have to show more money for their family members. If you are unsure about the amount you will have to save, you are advised to contact the International Student Support Service for further guidance.

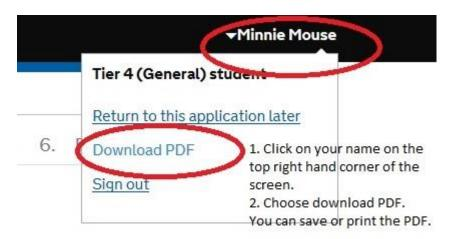
Financial institution: give the name of the bank where your money is being held. If you are using financial evidence from more than one bank you can give those details. If you are being sponsored by an official financial sponsor, provide the name of the sponsor that is sponsoring you.

N.B. IF YOU WISH TO USE OUR APPLICATION CHECKING SERVICE (PAGE 16), PLEASE STOP HERE AND DO NOT PROCEED TO THE NEXT STAGE OF YOUR APPLICATION! IF YOU WANT AN ADVISER TO CHECK YOUR APPLICATION, PRINT OFF YOUR DRAFT APPLICATION TO SUBMIT IT TO OUR SERVICE. THE NEXT SECTION SHOWS YOU HOW TO DO THIS.



Printing a draft or saving a PDF of your application

At any stage, you can review your answers. To print off your application, click on your username at the top of the screen and "download PDF".



All students are advised to save a draft of their application form – this is your record of the information you have provided to UKVI.

3. Documents you will need to submit to our service for checking:

If you are unsure about which documents you need to prepare, please contact the International Student Support Service.

For further guidance on these documents please refer to:

www.ntu.ac.uk/student services/international students/applying for a tier 4uk/index.html

You will be required to upload photographs or scanned copies of your documents to the UKVCAS website. Copies of most documents are acceptable, rather than the original. You must bring your original passport and BRP to the biometric appointment.

Document	To be provided by
Current passport	All students
Biometric Residence	All students in possession of a BRP
Permit (BRP)	
Police Registration	All students with the requirement to register with the Police
Certificate	
* Personal bank	Students who have the funds required for their maintenance saved in their
statements	personal bank accounts.
* Parent's bank	Students who are using their parent's bank statements as evidence they meet the
statements, birth	maintenance requirement
certificate and letter	
from parents	
* Official sponsorship	Students who have an official financial sponsor, e.g. their Government
letter	
* Documents used to	All students, unless assessed on progress to date (see your CAS)
obtain offer	
*ATAS certificate	Students who are studying specific postgraduate research courses
* Professional	Students who are submitting documents which are not in English must provide a
translations	professional translation.

NB students with dependants will need additional documentation and should refer to the International Student Support Service dependant's guidance on our webpages:

http://www4.ntu.ac.uk/student_services/international_students/applying_for_a_tier_4uk/dependants/index.h_tml

Differentiation arrangements.

Different documentary requirements apply for certain nationalities. For more information about these arrangements and who is affected, check the gov.uk website:

https://www.gov.uk/guidance/immigration-rules/immigration-rules-appendix-h-tier-4-documentary-requirements

Students who benefit from the Differentiation Arrangement must still prepare the documents marked by an asterisk (*) on the documents list above. However, these documents do not need to be uploaded for scanning to the UKVI unless they are specifically requested. Once an application has been made, UKVI will generate a document checklist for the applicant, which will show if any of these documents have been requested.

Updated: 28/11/2019